

RESULTS FOR THE 12 MONTHS ENDED 30 JUNE 2008 22 AUGUST 2008

Runge - A global leader in mining information technology



Contents

Section	Description	
1	Overview	Tony Kinnane
2	Financial Results	Julia Sloman
3	Operational Review	Tony Kinnane
4	Strategy & Outlook	Tony Kinnane
5	Q & A	



1. Overview

Tony Kinnane

FY08 Key Achievements



Record Financial Result	Record proforma NPAT of \$8.0m up 23% and 11% ahead of prospectus forecast
Successful IPO	Successful \$50.2m IPO and listing on ASX in May 2008
Major Contract Wins	A large global deal with Barrick Gold
Mining Dynamics roll out	Strong confirmation of Runge's new enterprise solution – Mining Dynamics
Customer Satisfaction	Almost 100% maintenance retention. Large repeat customer base
Acquisitions completed	Successfully completed the acquisition and integration of GeoGAS and ResEval
Fully Franked Dividend	Fully franked dividend of 1.5c per share for FY08



2. Financial Results

Julia Sloman



Summary Trading Performance

	FY06 Statutory Actual (A\$m)	FY07 Proforma Actual (A\$m)	FY08 Proforma Actual (A\$m)	FY08 Statutory Actual (A\$m)
Revenue	27.4	45.0	65.4	62.9
Operating expenses (including depreciation and internal software amortisation)	21.2	34.6	52.4	52.2
EBITA	6.2	10.4	13.0	10.7
EBIT	6.0	9.3	11.2	8.9
NPAT	4.4	6.5	8.0	5.9
Revenue Growth		64%	45%	
EBITA Growth		68%	25%	
NPAT Growth		48%	23%	

- → Strong revenue and earnings growth both organic and from acquisition strategy
- → FY08 NPAT includes approx \$1.5m amortisation of acquired intangibles
- → Statutory EBITA and EBIT impacted by approx \$1.5 million of "one off" transaction costs (\$1.3 million per prospectus)



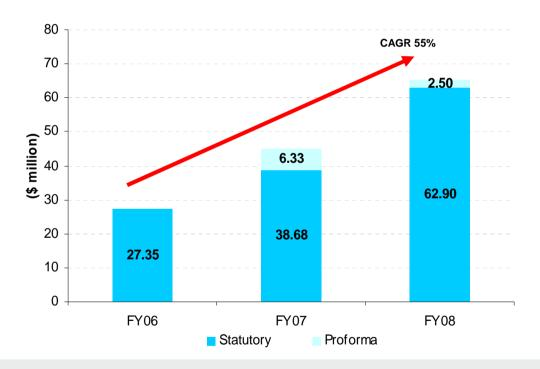
FY08 Results Highlights

	FY08 Proforma Actual (A\$m)	FY08 Prospectus Forecast (A\$m)	Growth (%)
Revenue	65.4	63.5	3%
Operating expenses (incl dep'n and internal software amort)	52.4	(51.2)	2%
EBITA	13.0	12.3	6%
EBIT	11.2	10.5	7%
NPAT - Proforma	8.0	7.2	11%
NPAT - Statutory	5.9	5.3	11%
EPS (c)	6.5	5.8	11%
DPS (c)	1.5	1.5	-



Revenue

Strong growth in revenue up 45% to \$65.4 m

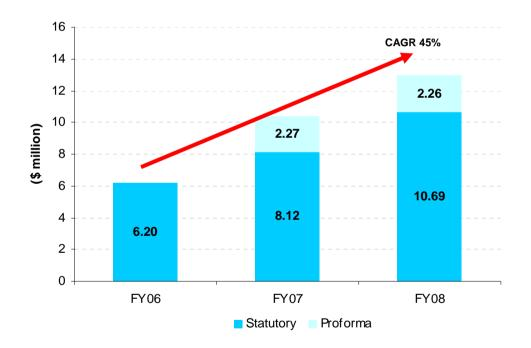


- > Revenue ahead of FY08 Prospectus forecast by \$1.9m
- > Strong growth in revenue driven by both business divisions Technology Services and Mining Consulting

EBITA



Strong growth in EBITA up 25% to \$13.0m



> EBITA ahead of FY08 Prospectus forecast by \$0.7m (6% above forecast)



Balance Sheet

Strong balance sheet with low gearing

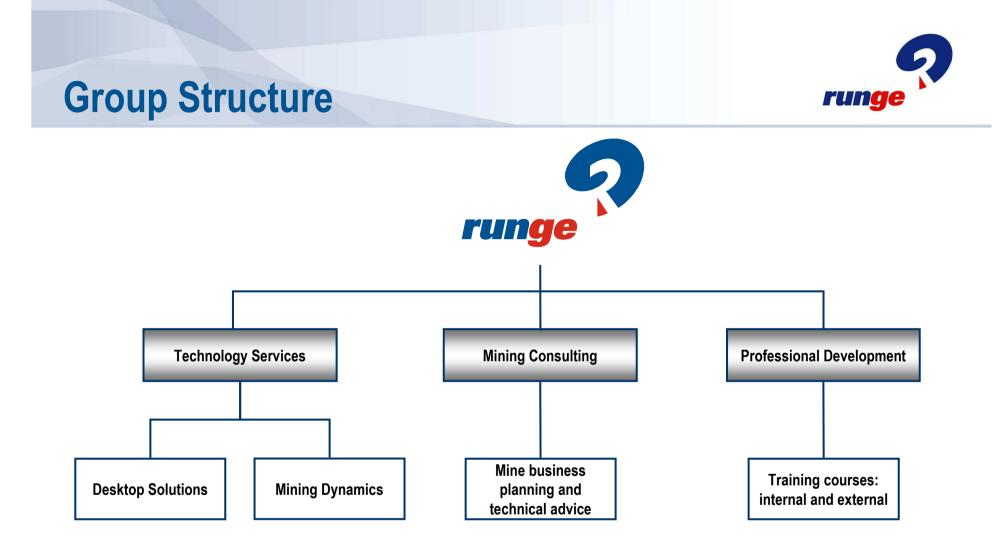
(A\$m)	30 June 08	30 June 07
Cash	12.6	6.6
Other Current Assets	20.3	11.8
Non-current Assets	34.5	27.5
Total Assets	67.4	45.9
Debt	8.4	8.9
Total Liabilities	25.8	22.4
Net Assets	41.6	23.5

- \rightarrow Business requires minimal capital \rightarrow higher ROE
- \rightarrow Debt of \$8.4M v \$8.9M and Net debt of (\$4.2M) v \$2.3M
- → Our IPO commitment to pay down \$10m debt was implemented in June
- → Sufficient cash available for working capital / expansion opportunities



3. Operational Review

Tony Kinnane



- Key revenue producing businesses → Technology Services and Mining Consulting (approx 50% revenue contribution from both)
- Professional Development is strategic business to offer value add to customers and employees



Technology Services

Strong growth in Technology Services revenue

- Technology Services provides software licensing, maintenance/support services and IT consulting to global mining companies and mining contractors
- Strong interest in Mining Dynamics product → first earnings contribution in FY08 and substantial pipeline of opportunities
- June 2008 signed large software contract with Barrick Gold for CAD\$2.2m → significant implementation consulting in FY09
- Significant potential for follow on consulting to Barrick Gold
- Runge experiencing increased level of enquiry for global, enterprise solutions → endorsement for the Runge business plan
- Increasing collaborative work between SAP and Runge with Runge providing domain knowledge
- Software and license protection to allow entry into new markets



Mining Consulting

Strong growth in Mining Consulting revenue

- Mining Consulting provides integrated mine planning solutions to mining companies and other financiers / service providers to the mining sector
- Runge offering broadened in FY08 with new business in new regions → GeoGAS & ResEval acquisitions completed and significant revenue sourced from overseas operations
- Recently awarded substantial global Mining Consulting contract → work areas include Algeria, Bosnia, Kazakhstan, North and South America and the Ukraine
- Order book remains strong
- Achieving greater penetration with large, multi-national customers through ability to provide standard global offering
- Collegiate, innovative culture continuing to generate new ideas and business opportunities

runge

Competitive Advantage

Runge's integrated Technology Services and Mining Consulting businesses provide a key point of differentiation and competitive advantage



15

Quality Global Customer Base



Customers comprise leading international	BHP BILLITON	→ RIO TINTO
resource companies and contractors	→ XSTRATA	→ VALE
Over 2000 software licences sold	→ ANGLO AMERICAN	BARRICK GOLD
	→ NEWCREST MINING	PEABODY ENERGY
c. 55% Revenue secured from top 10 blue-chip customers	→ CODELCO	→ OUTOKUMPO
No client accounts for	→ KORES	→ SASOL
more than 20% of revenue	→ MITSUI & CO	→ SUEK





4. Strategy & Outlook

Tony Kinnane



Strategy: Global Reach

Global footprint in 17 locations servicing major multinational mining companies KINGDOM Staffordshire • • Gillette Beijing • • Denver **Products and services** Kuala Lumpur <mark>o</mark> MALAYSIA Jakarta 💿 INDONESIA • Belo Horizonte Mackay Johannesburg AUSTRALIA 🔓 Brisbane • Witbank Maitland Perth • Sydney 3 Santiago • SOUTH AFRICA Wollongong

supported by more than 340 employees

Unique ability to provide global "enterprise-wide" solutions to customers

runge

Strategies for Profitable Growth

Runge aims for and for the last decade has achieved a minimum:

- 20% per annum organic growth
- 20% per annum EBITA margin
- 20% per annum return on investment

Runge's Strategic Goals include:

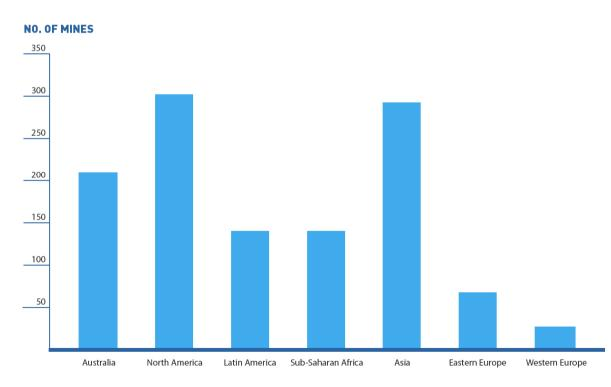
- → Strategic Alertness
 - monitoring new opportunities for acquisitions and alliances
 - maintaining established processes to facilitate growth
- → Globalisation
 - exploring opportunities to undertake business in new regional areas
- → Acquire, Develop and Retain Talent
 - focusing on attracting, developing and retaining quality talent
 - building reputation, culture and values
- → Innovation
 - dynamic processes for addressing new opportunities and innovations
 - actively promoting / fostering innovation to create new business initiatives
- → Communication
 - -underlying foundation for how we interact and engage as a company

Organic Growth Opportunities



Runge software is installed in 16% of targeted mines globally – substantial organic growth opportunities exist

- → Runge's target mines have
 >US\$100 million annual turnover
- → These mines generally have longterm operations → defensive
- → Runge is the dominant supplier in Australia
- → A large portion of targeted mines do not have incumbent software
- → Organic growth opportunities exist to increase Runge's market penetration – particularly in non-Australia locations



The geographic distribution of mines with greater than \$US100million annual turnover

Source: AME Mineral Economics

Outlook



- Runge's market is robust
 - BIS Shrapnel estimates "total mining investment rose a further 22% in 2007/08 to \$41.5 billion" and expects "investment will remain at historically high levels"
 - BIS Shrapnel expects a "surge in new production during the next few years" and "commodity prices to remain well above long term levels"
- Runge expects demand for its products and services to remain strong as a result of:
 - continued strong market fundamentals in terms of demand and prices
 - an ability to provide standardised service to multi-national customers through global reach
 - the need for customers to increase efficiency to offset potential margin shrinkage
 - increasing awareness of Runge's Mining Dynamics platform
- Runge continues to grow its employee base \rightarrow low staff turnover compared to industry norms



Looking Forward

- Runge has experienced continued strong demand for both its Technology Services and Mining Consulting products and services and expects this to continue in FY09
- FY09 Prospectus Forecast is reaffirmed

(A\$m)	FY09F
Revenue	84.3
EBITA	17.0
EBIT	15.3
NPAT	10.3
EPS (c)	8.3 c

- FY09 forecast dividend of 5c per share (fully franked) is reaffirmed
- Runge continues to source and investigate potential acquisitions consistent with our strategy to obtain new capabilities and enhanced geographical footprint
- Mining Dynamics pipeline of opportunities continues to build



Summary

The markets we operate in have very attractive fundamentals

Demand for our products and services remains strong \rightarrow supports our FY09 Prospectus forecast

Our global footprint and integrated offering provides competitive advantage and improved ability to service global customers

We have a robust balance sheet \rightarrow opportunity to pursue acquisition opportunities

We are well placed to continue our track record of growth in shareholder value



6. Q & A



Disclaimer

The material in this presentation is a summary of the results of Runge Limited (Runge) for the 12 months ended 30 June 2008 and an update on Runge's activities and is current at the date of preparation, 22 August 2008. Further details are provided in the Company's full year accounts and results announcement released on 22 August 2008.

No representation, express or implied, is made as to the fairness, accuracy, completeness or correctness of information contained in this presentation, including the accuracy, likelihood of achievement or reasonableness of any forecasts, prospects, returns or statements in relation to future matters contained in the presentation ("forward-looking statements"). Such forward-looking statements are by their nature subject to significant uncertainties and contingencies and are based on a number of estimates and assumptions that are subject to change (and in many cases are outside the control of Runge and its Directors and officers) which may cause the actual results or performance of Runge to be materially different from any future results or performance expressed or implied by such forward-looking statements.

This presentation provides information in summary form only and is not intended to be complete. It is not intended to be relied upon as advice to investors or potential investors and does not take into account the investment objectives, financial situation or needs of any particular investor.

Due care and consideration should be undertaken when considering and analysing Runge's financial performance. All references to dollars are to Australian Dollars unless otherwise stated.

To the maximum extent permitted by law, neither Runge nor its related corporations, Directors, employees or agents, nor any other person, accepts any liability, including, without limitation, any liability arising from fault or negligence, for any loss arising from the use of this presentation or its contents or otherwise arising in connection with it.

This presentation should be read in conjunction with other publicly available material. Further information including historical results and a description of the activities of Runge is available on our website, www.runge.com.au